


September 2024

Minh Trinh Analyst, Macro & Money Market





October 8, 2024

Minh Trinh Viet minhtvh@acbs.com.vn

September 2024: Impressive Economic Growth Overcomes Natural Disaster Challenges.

- Index of Industrial Production IIP in September 2024: IIP decreased by 0.19% MoM and increased by 10.8% YoY. For Q3/2024, IIP increased by 10.0% YoY. For 9M2024, IIP increased by 8.6% YoY.
- Foreign Direct Investment FDI in September 2024: Disbursed FDI reached USD3.2bn (+13.4% YoY), registered FDI reached USD3.5bn (+76.2% YoY).
 Cumulatively in 9M2024, disbursed FDI reached USD17.3bn (+9.0% YoY) while registered FDI reached USD21.2bn (+37.7% YoY).
- Trade in September 2024 recorded exports of USD34.1bn (+10.7% YoY) and imports of USD31bn (+9.7% YoY), resulting in a trade surplus of USD2.3bn. For Q3/2024, the trade surplus amounted to USD8.8bn, with exports reaching to USD108.5bn (+15.8% YoY) while imports at USD99.7bn (+17.2% YoY). For 9M2024, the trade surplus was USD20.7bn, with exports totaling USD299.6bn (+15.4% YoY) and imports reaching USD278.8bn (+17.3% YoY).
- Consumer Price Index CPI continued a downward trend in September 2024.
 Specifically, CPI in Sept 2024 only increased by 0.28% MoM and increased by 2.63%
 YoY. The average core CPI for Q3/2024 stood at 2.76% YoY whilethe average CPI for Q3/2024 increased by 3.48% YoY. Cummulatively for 9M2024, the average CPI increased by 3.88% YoY, far below the Government's cap of 4.5%.
- Still sluggish retail sales in September 2024: Retail sales of goods and services reached VND535.7 tn, reporting an increase of 7.6% YoY. This result is slightly lower than the average growth of the total retail sales of goods and services in Q3/2024 at 8.4% YoY (amounting VND1,590 tn). Total retail sales and consumer service revenue for 9M2024 increased by 8.8% YoY, reaching 4,703tn VND. Excluding the price factor, retail sales of goods and services increased by 5.8% in 9M2024."
- Realized Capital under State Budget reached VND428.1tn in 9M2024 (+2.0% YoY, achieving 55.7% of the plan).
- **State Budget**: 9M2024 Government. revenue reached VND1,448tn (+17.9% YoY, completing 85.1% of the plan) while Government expenditure reached VND1,256tn (+1.4% YoY, completing 59.3% of the plan).

Our quick comments:

• The GDP growth in Q3/2024 remained strong despite the negative impact of Typhoon Yagi on densely industrialized provinces (such as Quang Ninh, Hai Phong). Specifically, Q3/2024 GDP is estimated to have increased by 7.40% YoY, leading to 6.82% YoY growth for 9M2024. This result was primarily driven by the robust performance of the manufacturing sector, along with service sectors that support manufacturing sector and trading activities, including transportation, warehousing, and logistics.


ACBS Research Department Tel: (+84) (8) 3823 4159 (ext: 354)

www.acbs.com.vn Bloomberg: ACBS <GO>



October 8, 2024

- Export and import activities remained robust in Q3/2024, with export and import values increasing by 15.8% YoY and 17.2% YoY, respectively. Notably, imports in Q3/2024 experienced a substantial growth, primarily driven by the import of raw materials for manufacturing, such as electronic & computer components (+22.5% YoY), machinery & equipment (+19.5% YoY), textile materials (+17.4% YoY), and raw plastic materials (+21.4% YoY).
- Inflationary pressure has gradually eased. The average Consumer Price Index (CPI) for 9M2024 falling below 4%. The average CPI increasing by only 3.88% compared to the same period last year, which is lower than the government's target of 4.5%. Currently, there are few challenges to achieving the inflation target for 2024, as oil prices are being remain at low levels and are unlikely to experience significant increases in the near term.
- The robust growth data of the Vietnamese economy in September 2024 and Q3/2024 reinforces the confidence in the growth prospects for Q4/2024. The growth momentum for Vietnam's economy in Q4/2024 is expected to continue for several reasons: (1) industrial production activity is projected to continue its strong growth, driven by the robust consumer demand from Vietnam's major trading partner, the US; (2) domestic consumer demand is expected to recover strongly during the year-end period, complemented by various major festivals and an increase in consumer spending. Our current forecast for GDP growth in 2024 is between 6.2%-6.5%. However, we are currently leaning towards the optimistic scenario that 6.5% is the minimum GDP growth rate for 2024.






October 8, 2024

APPENDIX

Quarterly data	Q1 2022	Q2 2022	Q3 2022	Q4 2022	Q1 2023	Q2 2022	Q3 2023	Q4 2023	Q1 2024	Q2 2024	Q3 2024
GDP (YoY)	5.05%	7.72%	13.67%	5.92%	3.32%	3.72%	5.47%	6.72%	5.87%	7.09%	7.40%
Agriculture, Forestry and Fishing	2.53%	3.02%	3.24%	3.85%	2.52%	3.07%	4.30%	4.13%	3.42%	3.64%	2.58%
Industry and Construction	6.41%	8.87%	12.91%	4.22%	-0.40%	1.13%	5.16%	7.35%	6.66%	8.60%	9.11%
Services	4.64%	8.56%	18.86%	8.12%	6.79%	6.33%	6.43%	7.29%	6.20%	7.10%	7.51%
Industrial Production (YoY)	6.81%	10.83%	10.94%	3.02%	-2.25%	-0.21%	2.84%	4.97%	5.89%	9.94%	10.04%
Retail Sales (YoY)	4.44%	19.46%	41.24%	17.11%	13.87%	8.80%	7.30%	9.30%	8.38%	8.81%	8.81%
Export Value (YTD) (USDmn)	88,579	96,832	95,343	89,049	79,170	85,747	93,540	96,530	92,875	98,179	108,565
Import Value (YTD) (USDmn)	87,770	97,581	89,980	85,340	75,100	77,480	84,859	90,173	85,282	94,020	99,742
Trade Balance (USDmn)	890	-750	5,363	3,709	4,070	8,267	8,681	6,357	7,593	4,159	8,823
Disbursed FDI (USDmn)	4,450	5,640	5,368	6,972	4,320	5,892	5,701	7,267	4,630	6,210	6,500
Registered FDI (USDmn)	7,280	4,480	3,713	7,097	4,230	5,966	5,188	12,686	5,700	7,790	7,700





October 8, 2024

CONTACTS

Ho Chi Minh City Head Office

117 Nguyen Dinh Chieu, Dist. 3, Ho Chi Minh City Tel: (+84 28) 7300 7000 Fax: (+84 28) 7300 3751

Hanoi Office

10 Phan Chu Trinh, Hoan Kiem Dist., Ha Noi Tel: (+84 4) 3942 9395 Fax: (+84 4)3942 9407

RESEARCH DEPARTMENT

Acting Head of Research Trang Do

(+84 28) 7300 7000 (x1041) trangdm@acbs.com.vn

Manager - Properties Manager - Financials

Truc Pham (+84 28) 7300 7000 (x1043)

trucptt@acbs.com.vn

Associate - Industrials

Trung Tran (+84 28) 7300 7000 (x1045) trungtn@acbs.com.vn

Associate - Logistics Hung Nguyen

(+84 28) 7300 7000 (x1047) hungnt@acbs.com.vn

Hung Cao

(+84 28) 7300 7000 (x1049) hungcv@acbs.com.vn

Associate - Macro & Money Market **Minh Trinh Viet**

(+84 28) 7300 7000 (x1046) minhtvh@acbs.com.vn

Associate - Construction Dat Do

(+84 28) 7300 7000 (x1048) datdt@acbs.com.vn

Manager - Consumerrelated, Technology Chi Luong

(+84 28) 7300 7000 (x1042) chiltk@acbs.com.vn

Associate - Utilities

Toan Pham

(+84 28) 7300 7000 (x1051) toanpd@acbs.com.vn

Analyst - Market data **Anh Mai**

(+84 28) 7300 7000 (x1110) anhmd@acbs.com.vn

Associate - Oil & Gas

Hung Phan

(+84 28) 7300 7000 (x1044) hungpv@acbs.com.vn

Analyst - Technical

Huu Vo

(+84 28) 7300 7000 (x1052) huuvp@acbs.com.vn

INSTITUTIONAL CLIENT DIVISION

Director Huong Chu

(+84 28) 7300 7000 (x1083) huongctk@acbs.com.vn groupis@acbs.com.vn

Associate Huynh Nguyen (+84 28) 7300 6879 (x1088) huynhntn@acbs.com.vn

Associate **Thanh Tran**

(+84 28) 7300 6879 (x1120) thanhtt@acbs.com.vn



October 8, 2024

DISCLAIMER

Analyst Certification(s)

We, the author(s) of this report, hereby certify (1) that the views expressed in this research report accurately reflect our personal views about any or all of the subject securities or issuers referred to in this research report and (2) no part of our compensation was, is, or will be directly or indirectly related to the specific recommendations or views expressed in this research report.

Important Disclosures

ACBS and/or an affiliate thereof (hereby collectively called ACBS) did or may seek to do business with companies covered in this report as its routine business. ACBS's proprietary trading accounts may have a position in such companies' securities. As a result, the investor should be aware that ACBS may have a conflict of interest from time to time.

ACBS produces a variety of research products including, but not limited to, fundamental analysis, equity-linked analysis, quantitative analysis, and trade ideas. Recommendations contained in one type of research product may differ from recommendations contained in other types of research products, whether as a result of differing time horizons, methodologies, or otherwise.

Disclaimer

such breach (if any).

This report is provided for information purposes only. ACBS makes no express or implied warranties, and expressly disclaims all warranties of merchantability or fitness for a particular purpose or use with respect to any data included in this report. ACBS will not treat unauthorized recipients of this report as its clients. Prices shown (if any) are indicative and ACBS is not offering to buy or sell or soliciting offers to buy or sell any financial instrument. Without limiting any of the foregoing and to the extent permitted by law, in no event shall ACBS, nor any affiliate, nor any of their respective officers, directors, partners, or employees have any liability for (a) any special, punitive, indirect, or consequential damages; or (b) any lost profits, lost revenue, loss of anticipated savings or loss of opportunity or other financial loss, even if notified of the possibility of such damages, arising from any use of this report or its contents. Other than disclosures relating to ACBS, the information contained in this report has been obtained from sources that ACBS believes to be reliable, but ACBS does not represent or warrant that it is accurate or complete. The views in this report are subject to change, and ACBS has no obligation to update its opinions or the information in this report.

Some parts of this report reflect the assumptions, views and analytical methods of the analysts who prepared them, and ACBS is not responsible for any error of their works and assumptions. ACBS may have issued, and may in the future issue, other reports that are inconsistent with, and reach different conclusions from, the information presented in this report.

The analyst recommendations in this report reflect solely and exclusively those of the author(s), and such opinions were prepared independently of any other interests, including those of ACBS. This report does not constitute personal investment advice or take into account the individual financial circumstances or objectives of the investors who receive it. The securities discussed herein may not be suitable for all investors. ACBS recommends that investors independently evaluate each issuer, securities or instrument discussed herein and consult any independent advisors they believe necessary. The value of and income from any investment may fluctuate from day to day as a result of changes in relevant economic markets (including changes in market liquidity). The information herein is not intended to predict actual results, which may differ substantially from those reflected. Past performance is not necessarily indicative of future results. This report may not be distributed to the public media or used by the public media without prior written consent of ACBS. Otherwise it will be considered as illegal. The breacher shall compensate fully to ACBS any loss or damage which arises from

In the event that the distribution and/or receipt of this report is prohibited by the investor's jurisdiction, the investor shall dismiss this report immediately otherwise it will be at his/her own risks.

ACBS does not provide tax advice and nothing contained herein should be construed to be tax advice. Accordingly, the investors should seek advice based on their particular circumstances from an independent tax advisor. This report may contain links to third-party websites. ACBS is not responsible for the content of any third-party website or any linked content contained in a third-party website. Content contained on such third-party websites is not part of this report and is not incorporated by reference into this report. The inclusion of a link in this report does not imply any endorsement by ACBS. Access to any third-party website is at the investor's own risks, and the investor should always review the terms and privacy policies at third-party websites before submitting any personal information to them. ACBS is not responsible for such terms and privacy policies and expressly disclaims any liability for them.

© Copyright ACBS (2024). All rights reserved. No part of this report may be reproduced in any manner without the prior written permission of ACBS.

