

KBC Update - BUY

November 13, 2024

ACBS Research Department Tel: (+84) (8) 3823 4159 (ext: 354)

www.acbs.com.vn Bloomberg: ACBS <GO> 1



Ms. Truc Pham

(+84 28) 7300 7000 (x1043) trucptt@acbs.com.vn

Company Update

Recommendation	BUY
	HSX: KBC
	Property
Market price (VND)	28,700
Target price (VND)	39,000
Expected share price return	35.9%
Expected dividend yield	0.0%
Expected total return	35.9%

Stock performance (%)

	YTD	1M	3M	12M
Absolute	-9.6	3.2	14.5	-5.7
Relative	-21.6	6.1	11.7	-21.3
		Sol	urce: Blo	omhera



Ownership

Dang Thanh Tam (Chairman)	18.06%
Kinh Bac Consultancy & Investment JSC	8.11%
DC and related parties	4.99%

Stock Statistics	12-Nov-24
Bloomberg code	KBC VN
52-week range (VND)	24,200 - 36,300
Shares O/S (m)	768
Mkt cap (VND bn)	22,030
Mkt cap (USD m)	865
Est. Foreign room left (%) 29.7
Est. free float (%)	55.5
3m avg daily vol (shrs)	3,814,853
VND/USD	25,480
Index: VNIndex / HNX	1244.82/226.69

KINH BAC CITY DEVELOPMENT HOLDING CORPORATION JSC (KBC VN)

3Q2024 result grew strongly YoY but 9M2024 result was disappointing due to low industrial park area delivered. Adjust 2024 profit forecast down by 60% to VND586 bn. Expect high growth in 2025 when Trang Due 3 industrial park is approved. Target price at YE2025 is VND39,000/share, down by 9% compared to YE2024 target price due to the delay in handover of industrial park projects.

Kinh Bac reported strong growth in 3Q2024 with revenue of VND950 bn (+284% YoY) and NPAT of VND201 bn (+986% YoY) mainly thanks to:

(1) Industrial park (IP) leasing revenue increased 23 times YoY, to VND585 bn from the handover of 14.4 ha at Nam Son Hap Linh IP (12.4 ha) and Quang Chau IP (2 ha) while 3.9 ha was delivered at Nam Son Hap Linh IP in 3Q2023,

(2) Residential property revenue increased nearly 4 times YoY to VND196 bn from the handover of 13,800 m2 at the social housing project in Nenh town, Bac Giang province while 3,900 m2 was delivered at Trang Due Urban Area in 3Q2023.

In 9M2024, KBC announced revenue of VND 1,994 bn (-58% YoY) and NPAT of VND397 bn (-81% YoY), completing 10% of the profit target and 30% of our forecast. The decrease was mainly due to:

(1) IP leasing revenue decreased by 76% YoY to VND1,117 bn due to lower area delivered (29.7 ha at the Nam Son Hap Linh and Quang Chau IPs in 9M2024 compared to 131.8 ha at Nam Son Hap Linh, Quang Chau and Tan Phu Trung IPs in 9M2023) and

(1) Gross margin decreased from 69% to 45% as gross margin of IP leasing segment fell from 72% to 53% given an adjustment of cost of goods sold at the Nam Son Hap Linh IP.

As IP area delivered in 9M2024 was lower than expected, we revised down the total area delivered for the whole year of 2024 from 77ha to 44ha. Therefore, **estimated 2024 revenue is adjusted down by 35% to VND2,718 bn (-52% YoY) and NPAT down by 60% to VND586 bn (-74% YoY).**

We expect Trang Due 3 IP to be approved and recorded revenue in 2025. Estimated 2025 revenue is VND4,030 bn (+48% YoY) and NPAT is VND973 bn (+66% YoY), mainly generated from the Nam Son Hap Linh, Tan Phu Trung and Trang Due 3 IPs. **The target price at YE2025 is VND39,000/share, down by 9% compared to YE2024 target price due to the delay in handover of IPs. Reiterate Buy recommendation.**

	2021	2022	2023	2024F	2025F
Net Sales (VNDbn)	4,246	950	5,618	2,718	4,030
Growth	97.4%	-77.6%	491.2%	-51.6%	48.3%
EBITDA (VNDbn)	1,924	(168)	3,015	870	1,468
Growth	322.8%	n/a	n/a	-71.1%	68.7%
NPATMI (VNDbn)	782	1,526	2,031	530	880
Growth	249.1%	95.2%	33.0%	-73.9%	65.9%
EPS (bonus-adjusted, VND)	1,190	1,993	2,646	691	1,147
Growth	232.6%	67.5%	32.8%	-73.9%	65.9%
ROE	6.6%	10.2%	11.9%	2.9%	4.7%
ROIC	3.8%	5.1%	6.1%	1.2%	2.2%
Net debt/EBITDA (times)	1.3	-20.9	0.3	-3.5	2.5
EV/EBITDA (times)	9.6	-109.5	6.1	21.2	12.6
PER (times)	24.1	14.4	10.8	41.5	25.0
PBR (times)	1.2	1.4	1.2	1.2	1.1
DPS (VND)	0	0	0	0	0
Dividend yield	0.0%	0.0%	0.0%	0.0%	0.0%

ACBS Research Department

Tel: (+84) (8) 3823 4159 (ext: 354)



ACBS

Unit: VND billion	3Q2023	3Q2024	YoY Change	9M2023	9M2024	YoY Change	2024 Plan	% completion
Revenue	247	950	+284%	4,798	1,994	-58%	9,000	22%
Of which: IP	26	585	+2157%	4,567	1,117	-76%		
Residential property	50	196	+294%	79	422	+432%		
Warehouse, factory leasing	64	53	-17%	111	144	+30%		
Water, Power supply	108	116	+7%	280	311	+11%		
Gross profit	111	360	+224%	3,309	898	-73%		
Financial income	58	116	+101%	350	294	-16%		
Financial expenses	39	85	+119%	326	193	-41%		
SG&A expenses	76	132	+74%	672	412	-39%		
NPAT	19	201	+986%	2,087	397	-81%	4,000	10%

Sources: KBC, ACBS.

Update on key IP projects: handover progress in 2024 is quite slow, legal procedures and site clearance are expected to improve in 2025

Currently, KBC is operating 3 IP projects: Nam Son Hap Linh, Quang Chau expansion and Tan Phu Trung with the remaining NLA of about 170 ha at the end of 3Q2024. Trang Due 3 IP is a potential project that will significantly contribute to KBC's business results in the coming years.

Nam Son Hap Linh IP: The project has a total area of 300 ha in Bac Ninh, of which net leasable area (NLA) is 204 ha. Occupancy rate was 58.5% at the end of 3Q2024. It is located next to the National Highway No.38 connecting Bac Ninh with Hai Duong, Hung Yen and Ha Nam and attracts many electronic component manufacturing projects. Compensation for the remaining 60 ha is quite slow in 2024 due to the waiting for application of the new Land Law. We expect the compensation price for the remaining area to be approved in 2025 and the company will accelerate the compensation process and revenue recognition. We forecast KBC to hand over about 18 ha and 38 ha in 2024 and 2025 and record revenue of VND675 bn and VND1,531 bn, respectively.

Quang Chau expansion IP: The project is located on the National Highway No.1 and near the National Highway No.18 in Bac Giang province, with convenient access to seaports, Noi Bai airport, and Huu Nghi border gate. It has a total area of 90 ha, of which NLA is 67 ha. It attracted a large project of Ingrasys (owned by Foxconn) with a leased area of nearly 50 ha. This IP achieved an occupancy rate of nearly 95% by the end of 3Q2024. We forecast that KBC will deliver about 3.5 ha in 4Q2024 and record revenue for the whole year of 2024 of about VND500 bn.

Tan Phu Trung IP: located on National Highway No.22 (part of the Trans-Asia Highway project connecting Ho Chi Minh City with Cambodia) with a total area of 543 ha, of which NLA is 346 ha. The project achieved an occupancy rate of 68.5% as of the end of 3Q2024. In 9M2024, KBC did not record revenue from this project. We expect the company to hand over about 8 ha in 4Q2024 and record revenue of about VND361 bn for the whole year of 2024.

Trang Due 3 IP: The project has a total area of 687 ha, of which NLA is 456 ha. It is located on the National Highway No.10 and between the National Highway 5A and the expressway from Hanoi to Hai Phong. The Provincial People's Committee approved the 1/2000 Plan in November 2023. KBC is waiting for the Prime Minister to approve this project. KBC has compensated about 200 ha and is attracting many potential projects such as LG and satellite companies (62-100 ha), a cookers and grills manufacturing project from China (60 ha) and a CNC battery manufacturing project from Korea (20 ha).

ACBS Research Department Tel: (+84) (8) 3823 4159 (ext: 354)



In addition, KBC also has a new project, the Trang Due Industrial Cluster (IC) with a scale of 58.75 ha. Its 1/500 Plan was approved by the An Duong District People's Committee in February 2024.

Other projects in Long An and Hung Yen provinces are in the planning and compensation stages.

			Tuble					
No.	Project	Location	KBC's stake	Total area (ha)	NLA (ha)	Occupancy rate at 3Q2024	Avg. leasing rate (USD/sqm/remaining term)	Progress
Fully o	occupied IPs							
1	Que Vo 1 IP	Bac Ninh	100.0%	311	192	100.0%		
2	Que Vo 2 IP	Bac Ninh	100.0%	300	173	100.0%		
3	Quang Chau IP	Bac Giang	89.0%	426	307	100.0%		
4	Trang Due 1 IP	Hai Phong	89.3%	188	129	100.0%		
5	Trang Due 2 IP	Hai Phong	89.3%	214	133	100.0%		
IPs av	ailable for lease							
6	Nam Son Hap Linh IP	Bac Ninh	100.0%	300	204	58.5%	146	Remaining 60 ha has not been compensated Remaining NLA of 85 ha.
7	Quang Chau exp. IP	Bac Giang	89.0%	90	67	94.8%	130	Remaining NLA of 3.5 ha
8	Tan Phu Trung IP	НСМС	72.8%	543	346	68.5%	182	Remaining 33 ha has not been compensated. Remaining NLA of 82 ha.
Upcor	ning IPs							
9	Trang Due 3 IP	Hai Phong	89.3%	687	456	n/a	n/a	Had 1/200 Plan. Waiting for Approval of Investment in Principle.
10	Trang Due IC	Hai Phong	89.3%	59	n/a	n/a	n/a	Had 1/500 Plan
11	Trang Cat IP	Hai Phong	100.0%	206	126	n/a	n/a	
12	Phuoc Vinh Dong 1 IC	Long An	100.0%	50	35	n/a	n/a	
13	Phuoc Vinh Dong 2 IC	Long An	89.0%	49	31	n/a	n/a	Had Approval of Investmen
14	Phuoc Vinh Dong 4 IC	Long An	72.8%	50	36	n/a	n/a	in Principle. Completing
15	Tan Tap IC	Long An	89.3%	71	42	n/a	n/a	compensation plan, etc.
16	Tan Tap IP	Long An	66.0%	654	461	n/a	n/a	Had Approval of Investmen in Principle. Completing 1/2000 Plan and compensation plan. Investe VND349 bn in 2023.
17	Loc Giang IP	Long An	72.8%	687	456	n/a	n/a	Had Approval of Investmen in Principle. Completing 1/2000 Plan and compensation plan. Investe
								VND47 bn in 2023.

Table 2: KBC's Industrial Parks

 Table 3: (Potential) leasing projects in 2024-2025

Nationality	IP	Expected area leased (ha)
Korea	Trang Due 3	20
China	Trang Due 3	60
China	Nam Son Hap Linh	20
China	Nam Son Hap Linh	30
Taiwan	Nam Son Hap Linh	14
Singapore	Nam Son Hap Linh	18
China	Nam Son Hap Linh	15
China	Phu Binh	20
	Korea China China China Taiwan Singapore China	KoreaTrang Due 3ChinaTrang Due 3ChinaNam Son Hap LinhChinaNam Son Hap LinhTaiwanNam Son Hap LinhSingaporeNam Son Hap LinhChinaNam Son Hap Linh

Source: KBC

ACBS Research Department

Tel: (+84) (8) 3823 4159 (ext: 354)



Residential projects update: 2024-2025 revenues mainly come from social housing projects in Nenh town and in Trang Due urban area

Trang Cat Urban Area: has a scale of 585 ha in Hai Phong province. KBC has compensated 582 ha, ground-filled 80 ha and paid land use fees of VND3.5 trn. This project was approved for adjustment of the 1/500 Plan in October 2023. Due to the adjustment of the General Planning of Hai Phong province, this project has an additional 73 ha of NSA and is expected to pay an additional VND4 trn in land use fees. In 2023, KBC increased capital for Trang Cat Urban Development Ltd. from VND6,630 bn to VND12,681 bn. In 1Q2024, KBC received a deposit of VND5,650 bn from Saigon Ham Tan Tourism JSC to ensure the signing and implementation of a real estate brokerage service contract for 40 ha.

Trang Due Urban Area: has a scale of 42 ha. There are 15 villas which have not been recorded revenue and commercial & service land lots have not been put into operation. The social housing project inside this urban area has a scale of 3.1 ha, a total investment of nearly VND1.6 trn, ten 15-storey blocks and 2,538 apartments. In 2023, the project started construction of phase 1 which includes 3 blocks and 768 apartments. In 2024, KBC completes these 3 blocks and launches phase 1.

Social housing project in Nenh town: has a scale of 12.6 ha in Bac Giang province. It includes 16 20-storey blocks and 7,000 apartments with a total investment of more than VND4 trn. Phase 1 includes 5 blocks that have been handed over and recorded revenue of VND422 bn in 9M2024. In 2024, KBC constructs 5 more blocks.

A large-scale complex in Hung Yen: In October 2024, Hung Yen Development Group (with KBC's capital contribution) signed a cooperation agreement with Trump Organization to develop a large-scale complex with a total investment of about USD1.5 bn, including a 54-hole golf course system, hotels, villas, urban areas, etc.

No.	Project	Location	KBC's stake	Total area (ha)	Progress
1	Diplomatic Area	Hanoi	100%	2.0	Looking for partners to co-develop
2	Phuc Ninh urban area	Bac Ninh	100%	136.5	Compensated 88.2 ha. Completed 119/150 townhouses/villas. Had 121 land use right certificates. Received bookings for 12ha with a total sales value of VND1.6 trn and recognized revenue of VND346 bn for 2.51 ha. Completing legal procedures to continue to recognize revenue.
3	Tan Phu Trung residential area	НСМС	73%	47.7	Fully compensated. Completing legal procedures.
4	Trang Cat urban area	Hai Phong	100%	584.9	Compensated 582ha, ground filled 80ha, paid land use fee of VND3.5 trn, had 1/500 Plan in 10/2023. Completing legal procedures to increase net sellable area.
5	Trang Due urban area	Hai Phong	89%	42.1	15 villas have not been recorded revenue and commercial & service land has not been put into operation. The social housing project has started construction since 2023. In 2024, KBC completes the construction and sells Phase 1 of the social housing project which includes 3 blocks and 768 apartments.
6	Social houses in Nenh town	Bac Giang	76%	12.6	Deliver and record revenue for 5 blocks and construct the next 5 blocks in 2024.
7	Loc Giang resettlement area	Long An	73%	31	Completing 1/500 Plan, compensation and infrastructure construction
8	Tan Lap resettlement area	Long An	89%	11.9	Completing legal procedures
9	Phuoc Vinh Dong 2 IC resettlement area	Long An	89%	10.5	Completing legal procedures
10	Phuoc Vinh Dong 4 IC resettlement area	Long An	73%	10.5	Completing legal procedures

Table 4: KBC's residential projects

Sources: KBC, ACBS.


ACBS Research Department Tel: (+84) (8) 3823 4159 (ext: 354)



Forecast and valuation

As IP area delivered in 9M2024 was lower than expected, we revised down the total area handed over for the whole year of 2024 from 77ha to 44ha. Therefore, estimated 2024 revenue is adjusted down by 35% to VND2,718 bn (-52% YoY) and NPAT down by 60% to VND586 bn (-74% YoY).

We expect Trang Due 3 IP to be approved and recorded revenue in 2025. Estimated 2025 revenue is VND4,030 bn (+48% YoY) and NPAT is VND973 bn (+66% YoY), mainly generated from Nam Son Hap Linh, Tan Phu Trung and Trang Due 3 IPs. The target price at YE2025 is VND39,000/share, down by 9% compared to YE2024 target price due to the delay in handover of IPs. Reiterate our Buy recommendation.




ACBS

KBC Update - BUY

13-Nov-24

KBC FINANCIALS MODEL	Price (VND):	28,700 T	arget (VND):	39,000	Mkt cap (VND bn):	22,030
(VND bn except where stated)		2021	2022	2023	2024F	2025F
Total Net Sales		4,246	950	5,618	2,718	4,030
Sales growth		97.4%	-77.6%	491.2%	-51.6%	48.3%
CoGS ex-dep'n		1,703	608	1,791	1,250	1,980
SG&A		618	510	813	598	583
SG&A as % of sales		14.6%	53.7%	14.5%	22.0%	14.5%
EBITDA		1,924	-168	3,015	870	1,468
EBITDA margin		45.3%	-17.7%	53.7%	32.0%	36.4%
Depreciation		76	76	133	146	160
Operating profit		1,848	-245	2,882	724	1,307
Operating profit margin		43.5%	-25.7%	51.3%	26.6%	32.4%
Profit/loss from associates and JVs		14	2,187	(8)	(17)	(17)
Financial income (excl. saving interest)		0	0	112	0	0
Financial expenses (excl. interest expense)		61	73	47	56	66
Net interest expense		630	469	353	-10	27
as % of avg, net debt		24.0%	15.7%	15.8%	n/a	n/a
Other profit/loss		-127	10	17	0	0
Тах		410	120	646	251	417
Effective tax rate		30.1%	7.1%	22.4%	30.0%	30.0%
РАТ		954	1,577	2,245	586	973
Minorities		172	50	214	56	93
Net profit		782	1,526	2,031	530	880
Net profit margin		18.4%	160.6%	36.1%	19.5%	21.8%
Cash earnings		858	1,603	2,163	676	1,040
Number of shares (m)		570	768	768	768	768
EPS (VND)		1,586	1,993	2,646	691	1,147
Bonus factor (x)		0.8	1.0	1.0	1.0	1.0
Adjusted EPS (VND)		1,190	1,993	2,646	691	1,147
EPS growth		232.6%	67.5%	32.8%	-73.9%	65.9%



ACBS Research Department Tel: (+84) (8) 3823 4159 (ext: 354)


KBC Update - BUY

ACBS

13-Nov-24

KEY CASHFLOW AND BS ITEMS	2021	2022	2023	2024F	2025F
Increase in working capital	3,109	629	-853	-4,555	6,555
Сарех	240	274	1,251	1,251	1,251
Other cash flow items	-1,774	-2,072	795	-	-
Free cash flow	-4,265	-1,372	2,560	3,980	-6,766
Share issues	4,583	335	130	-	-
Dividends paid	19	0	130	-	-
Increase in net debt	-299	1,037	-2,560	-3,980	6,766
Net debt, end of year	2,476	3,514	954	-3,026	3,741
Shareholders' equity	16,171	17,846	20,221	20,751	21,631
Minority interest	2,280	1,777	2,045	2,249	2,474
BVPS (VND)	24,380	20,933	23,679	24,103	24,957
Net debt / equity	15.3%	19.7%	4.7%	-14.6%	17.3%
Net debt / EBITDA (x)	1.3	-20.9	0.3	-3.5	2.5
Total assets	30,604	34,907	33,434	29,985	37,632

KEY RETURN AND VALUATION RATIOS	2021	2022	2023	2024F	2025F
ROE	6.6%	10.2%	11.9%	2.9%	4.7%
ROA	2.9%	4.7%	5.9%	1.7%	2.6%
ROIC	3.8%	5.1%	6.1%	1.2%	2.2%
WACC	15.1%	14.7%	15.6%	15.9%	14.8%
EVA	-11.4%	-9.6%	<i>-9.5%</i>	-14.7%	-12.5%
PER (x)	24.1	14.4	10.8	41.5	25.0
EV/EBITDA (x)	9.6	-109.5	6.1	21.2	12.6
EV/FCF (x)	-4.3	-13.5	7.2	4.6	-2.7
PBR (x)	1.2	1.4	1.2	1.2	1.1
PSR (x)	5.2	23.2	3.9	8.1	5.5
EV/sales (x)	4.3	19.4	3.3	6.8	4.6
Dividend yield	0.0%	0.0%	0.0%	0.0%	0.0%



ACBS Research Department Tel: (+84) (8) 3823 4159 (ext: 354)



KBC Update - BUY 13-Nov-24

CONTACTS

Ho Chi Minh City Head Office

117 Nguyen Dinh Chieu, Dist. 3, Ho Chi Minh City Tel: (+84 28) 7300 7000 Fax: (+84 28) 7300 3751

RESEARCH DEPARTMENT

Acting Head of Research Trang Do (+84 28) 7300 7000 (x1041) trangdm@acbs.com.vn

Manager – Properties Truc Pham (+84 28) 7300 7000 (x1043) trucptt@acbs.com.vn

Manager – Financials Hung Cao (+84 28) 7300 7000 (x1049) hungcv@acbs.com.vn

Associate – Industrials Trung Tran (+84 28) 7300 7000 (x1045) trungtn@acbs.com.vn

Associate – Construction Dat Do (+84 28) 7300 7000 (x1048) datdt@acbs.com.vn Associate – Utilities Toan Pham (+84 28) 7300 7000 (x1051) toanpd@acbs.com.vn

Analyst – Technical Huu Vo (+84 28) 7300 7000 (x1052) huuvp@acbs.com.vn Manager – Consumer-related, Technology Chi Luong (+84 28) 7300 7000 (x1042) chiltk@acbs.com.vn

Hanoi Office

Tel: (+84 4) 3942 9395

Fax: (+84 4)3942 9407

10 Phan Chu Trinh, Hoan Kiem Dist., Ha Noi

Associate – Macro & Money Market Minh Trinh Viet (+84 28) 7300 7000 (x1046) minhtvh@acbs.com.vn


Analyst – Market data Anh Mai (+84 28) 7300 7000 (x1110) anhmd@acbs.com.vn Associate – Oil & Gas Hung Phan (+84 28) 7300 7000 (x1044) hungpv@acbs.com.vn

Associate - Logistic Hung Nguyen (+84 28) 7300 7000 (x1047) hungnt@acbs.com.vn

INSTITUTIONAL CLIENT DIVISION

Director Huong Chu (+84 28) 7300 7000 (x1083) huongctk@acbs.com.vn groupis@acbs.com.vn

Associate Thanh Tran (+84 28) 7300 6879 (x1120) thanhtt@acbs.com.vn Associate Huynh Nguyen (+84 28) 7300 6879 (x1088) huynhntn@acbs.com.vn



ACBS Research Department Tel: (+84) (8) 3823 4159 (ext: 354)

4159 (ext: 354) Bloom



DISCLAIMER

Our Recommendation System

BUY: Expected prospective total return (including dividends) in VND will be 20% or more within 12 months OUTPERFORM: Expected prospective total return (including dividends) in VND will be from 10% to 20% within 12 months NEUTRAL: Expected prospective total return (including dividends) in VND will be from -10% to 10% within 12 months UNDERPERFORM: Expected prospective total return (including dividends) in VND will be from -20% to -10% within 12 months SELL: Expected prospective total return (including dividends) in VND will be less than -20% within 12 months

Analyst Certification(s)

We, the author(s) of this report, hereby certify (1) that the views expressed in this research report accurately reflect our personal views about any or all of the subject securities or issuers referred to in this research report and (2) no part of our compensation was, is, or will be directly or indirectly related to the specific recommendations or views expressed in this research report.

Important Disclosures

ACBS and/or an affiliate thereof (hereby collectively called ACBS) did or may seek to do business with companies covered in this report as its routine business. ACBS's proprietary trading accounts may have a position in such companies' securities. As a result, the investor should be aware that ACBS may have a conflict of interest from time to time.

ACBS produces a variety of research products including, but not limited to, fundamental analysis, equity-linked analysis, quantitative analysis, and trade ideas. Recommendations contained in one type of research product may differ from recommendations contained in other types of research products, whether as a result of differing time horizons, methodologies, or otherwise.

Disclaimer

This report is provided for information purposes only. ACBS makes no express or implied warranties, and expressly disclaims all warranties of merchantability or fitness for a particular purpose or use with respect to any data included in this report. ACBS will not treat unauthorized recipients of this report as its clients. Prices shown (if any) are indicative and ACBS is not offering to buy or sell or soliciting offers to buy or sell any financial instrument. Without limiting any of the foregoing and to the extent permitted by law, in no event shall ACBS, nor any affiliate, nor any of their respective officers, directors, partners, or employees have any liability for (a) any special, punitive, indirect, or consequential damages; or (b) any lost profits, lost revenue, loss of anticipated savings or loss of opportunity or other financial loss, even if notified of the possibility of such damages, arising from any use of this report or its contents. Other than disclosures relating to ACBS, the information contained in this report has been obtained from sources that ACBS believes to be reliable, but ACBS does not represent or warrant that it is accurate or complete. The views in this report are subject to change, and ACBS has no obligation to update its opinions or the information in this report.

Some parts of this report reflect the assumptions, views and analytical methods of the analysts who prepared them, and ACBS is not responsible for any error of their works and assumptions. ACBS may have issued, and may in the future issue, other reports that are inconsistent with, and reach different conclusions from, the information presented in this report.

The analyst recommendations in this report reflect solely and exclusively those of the author(s), and such opinions were prepared independently of any other interests, including those of ACBS. This report does not constitute personal investment advice or take into account the individual financial circumstances or objectives of the investors who receive it. The securities discussed herein may not be suitable for all investors. ACBS recommends that investors independently evaluate each issuer, securities or instrument discussed herein and consult any independent advisors they believe necessary. The value of and income from any investment may fluctuate from day to day as a result of changes in relevant economic markets (including changes in market liquidity). The information herein is not intended to predict actual results, which may differ substantially from those reflected. Past performance is not necessarily indicative of future results.

This report may not be distributed to the public media or used by the public media without prior written consent of ACBS. Otherwise it will be considered as illegal. The breacher shall compensate fully to ACBS any loss or damage which arises from such breach (if any). In the event that the distribution and/or receipt of this report is prohibited by the investor's jurisdiction, the investor shall dismiss this report

immediately otherwise it will be at his/her own risks.

ACBS does not provide tax advice and nothing contained herein should be construed to be tax advice. Accordingly, the investors should seek advice based on their particular circumstances from an independent tax advisor. This report may contain links to third-party websites. ACBS is not responsible for the content of any third-party website or any linked content contained in a third-party website. Content contained on such third-party websites is not part of this report and is not incorporated by reference into this report. The inclusion of a link in this report does not imply any endorsement by ACBS. Access to any third-party website is at the investor's own risks, and the investor should always review the terms and privacy policies at third-party websites before submitting any personal information to them. ACBS is not responsible for such terms and privacy policies and expressly disclaims any liability for them.

© Copyright ACBS (2024). All rights reserved. No part of this report may be reproduced in any manner without the prior written permission of ACBS.

